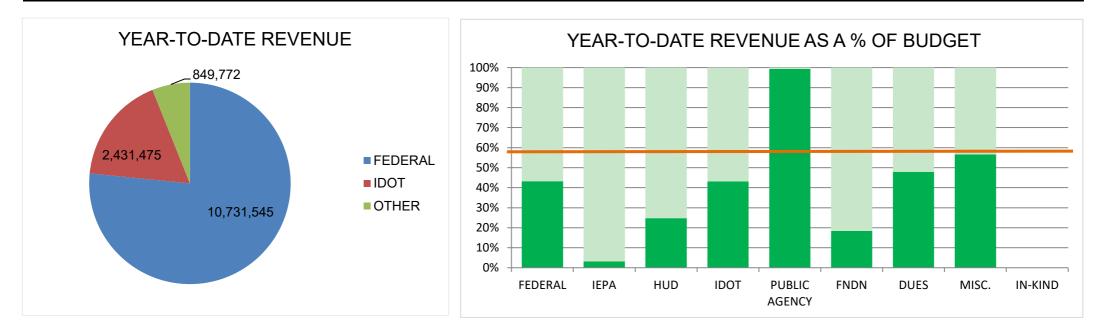
CHICAGO METROPOLITAN AGENCY FOR PLANNING MONTHLY REVENUE AND EXPENDITURE REPORT AS OF JANUARY 31, 2023



REVENUE

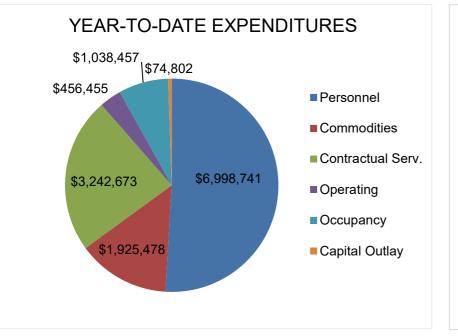
REVENUE OVERVIEW

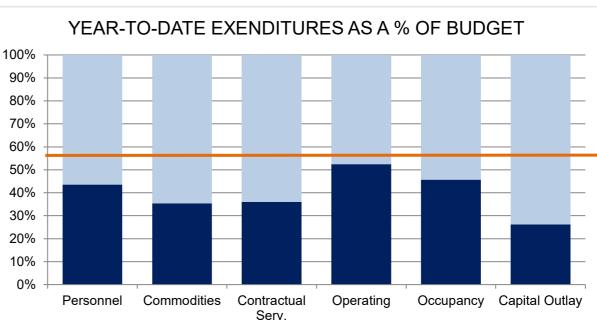
CMAP's funding for FY2023 is comprised of (78%) Federal, (18%) State, (3%) Other Public, Foundation, Non-Public Funding and Miscellaneous, and (2%) Local contributions. Using the straight-line method, CMAP's collected revenue in relation to budgeted revenue for the month of January should be approximately 58.9%. As of January 2023, CMAP has collected 43.4% of its budgeted revenue from the sources identified in the Year-To-Date Revenue tables above. CMAP's grant with IDOT is a reimbursable agreement. Therefore, revenues lag expenses for this and many of the agency's grants.

Local contributions continues to be a critical component of CMAP's funding strategy as it supports work not funded through the State or other grant funding sources. Since its inception, CMAP has maintained local contributions at it's adopted amount of approximately \$887,000. With CMAP's increasing operating budget, the agency has instituted a path forward for local contributions. The Agency has increased the contribution amount for Counties and Transit Partners to strive to reach the forecasted match. Since its inception in 2016, the agency has collected each year 99% of all local contributions. Through January 2023, CMAP has collected 36.1% of FY2023 contributions

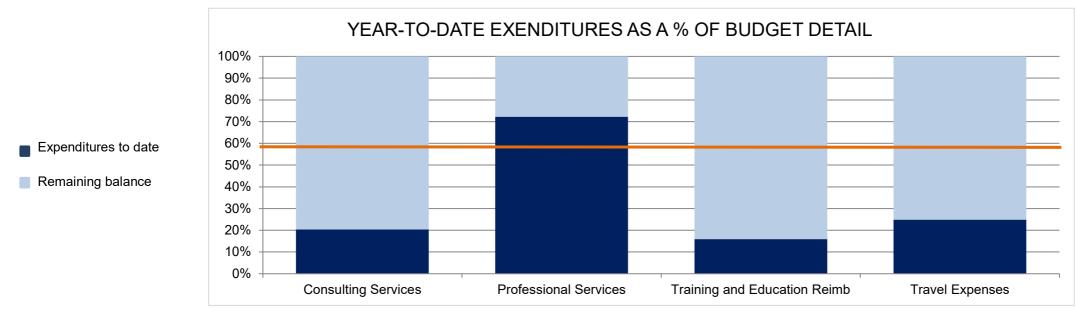
Notes:

As of 01/31/2023, 58.9% of the fiscal year is complete. See orange trend line on YTD Revenue as a % of year complete.





EXPENDITURE HIGHLIGHTS



EXPENDITURE OVERVIEW

Using the straight-line method, CMAP's expenses for the month of January should trend towards 58.9% of budget. As of January 2023, the agency has expended 37.3% of its budget. The three highest dollar categories of expenditures for the fiscal year-to-date are personnel at 43.5%, contractual services at 36.0%, and commodities at 35.4%. Personnel expenses along with contractual services continue to lag behind expectations. The largest contributor to below trending expenses is staff recruitment and turnover. Similar to employers throughout the country, the agency is contending with a very competitive job market. The agency is experiencing greater than 15% turnover as compared to a historical average turnover of around 10%. CMAP has made progress on filling positions, with a goal of being fully staffed by fiscal year end. This also has a direct impact on consultant service expenditures as staff are required to manage consultant-led projects. Consulting services were 20.3% fiscal year-to-date.

The first table "Expenditures" provides expenditures for the six categories that make up the agency's budget. The second table reflects the highest four sub-categories in CMAP's budget. Consulting and Professional Services are under the Contractual Expense Category and Training & Education and Travel Expenses are under the Operating Expense Category. For definition of the six categories that comprise the CMAP budget, see below.

CMAP Expenses Categories

Personnel expenses for salaries and wages provided for all persons employed by CMAP are included in this category. Leave hours taken such as vacation, sick, personal days, parental and family & medical leaves are included in this category.

Commodities are supplies, materials and articles which are consumed during their use or are materially altered when used. These items have a unit cost under \$3,000.00, a limited life, and are not subject to depreciation.

Contractual Services are expenditures for contracted services performed by non-employees which are required by a division or the board in the execution of its assigned function.

General Operating expenses include payments for services provided to CMAP in the normal operations of a business. These include postage, meeting expenses, memberships, conferences, etc. Employee travel reimbursements are also under this expenditure category including both in-region and out-of-region travel and related related training expenses.

Occupancy expenses are rent/office maintenance expenses which include payment of utility costs, office lease, real estate taxes, telephone charges, monthly parking fees related to the leases, and office maintenance provided by the building operations. This would include all costs paid by CMAP to occupy the physical office space.

Capital expenses include payments for the acquisition, replacement, or substantial increase in value of assets which are not expendable in first use, with a life expectancy exceeding one year, subject to depreciation and with a unit cost greater than \$3,000.00.

Notes:

As of 01/31/2023, 58.9% of the fiscal year is complete. See orange trend line on YTD Expenditures as a % of year complete.

CHICAGO METROPOLITAN AGENCY FOR PLANNING MONTHLY SUMMARY REPORT AS OF JANUARY 31, 2023

	Received/ Expended To Date	FY 2023 Budget	Remaining Balance	% of Budget
	OPERATI	ONAL		
REVENUES				
By Program Federal	¢ 0.000.165	¢ 00.026.404	¢ 10 100 005	40.00/
Statewide Research & Local Planning	\$ 8,833,165 1,898,380	\$ 20,936,191 3,913,138	\$ 12,103,025 2,014,758	42.2% 48.5%
IDOT	2,431,475	5,634,808	3,203,333	43.2%
IEPA	5,099	161,395	156,297	3.2%
HUD	1,671	6,754	5,083	24.7%
Other Public Agencies	106,950	107,671	721	99.3%
Foundations and Non-Public Agencies	77,418	420,000	342,582	18.4%
Contributions	640,178	1,337,714	697,536	47.9%
Miscellaneous Total Revenues	18,457 \$ 14,012,793	32,600 \$ 32,800,271	14,143 \$ 18,787,478	<u> </u>
	φ 14,012,700	φ 02,000,211	φ 10,707,470	42.170
EXPENDITURES				
By Category				
Personnel	\$ 6,998,741	\$ 16,084,682	\$ 9,085,941	43.5%
Commodities	1,925,478	5,440,196	3,514,717	35.4%
Contractual Services	3,242,673	9,010,584	5,767,910	36.0%
Operating Expenses Occupancy Expenses	456,455 1,038,457	869,743 2,270,611	413,288 1,232,154	52.5% 45.7%
Capital Outlay	74,802	286,000	211,198	26.2%
Total Expenditures	\$ 13,736,607	\$ 33,961,815	\$ 20,225,209	40.4%
	NON-OPER			
		ATIONAL		
REVENUE				
Pass-Through	466,746	\$ 3,199,500	\$ 2,732,754	14.6%
Council of Mayors	528,750	1,916,368	1,387,618	27.6%
CMAP Match	-	-	-	0.0%
In-Kind Services	-	-	-	0.0%
Total, Non-Operations Revenues	\$ 995,496	\$ 5,115,868	\$ 4,120,372	19.5%
EXPENDITURES				
Pass-Through	387,780	\$ 3,199,500	\$ 2,811,720	12.1%
Council of Mayors	528,750	1,916,368	1,387,618	27.6%
CMAP Match	-	5,037	5,037	0.0%
In-Kind Services	-	-	-	0.0%
Applied Overhead	-	2,867,446	2,867,446	0.0%
Total, Non-Operations Expenditures	\$ 916,530	\$ 7,988,351	\$ 7,071,821	11.5%

40000	4/0/0000	Dite au Danna a le a
12392		Pitney Bowes Inc
12393		Comcast
12394		ERIN L ALEMAN
12395		Astriata LLC
12396		DIANA BELTRAN
12397		BerryDunn
12398	1/5/2023	Blue Cross Blue Shield of Illinois
12399	1/5/2023	DUSTIN CALLIARI
12400	1/5/2023	CDW Government Inc
12401	1/5/2023	Chicago Transit Authority
12402	1/5/2023	Cogent Communications Inc
12403	1/5/2023	DuPage Mayors & Managers Conference
12404	1/5/2023	EcoInteractive Inc
12405	1/5/2023	Elrod Friedman LLP
12406	1/5/2023	Genesys Works Chicago
12407	1/5/2023	LaSalle Network
12408	1/5/2023	THOMAS J. MURTHA
12409	1/5/2023	Mutual of Omaha
12410	1/5/2023	Northwest Municipal Conference
12411	1/5/2023	Oates Associates Inc
12412	1/5/2023	Praxis Group LLC
12413	1/5/2023	JOSE RODRIGUEZ
12414	1/5/2023	Teska Associates
12415	1/5/2023	Valerie S Kretchmer Associates Inc
12416	1/5/2023	Will County Governmental League
12419	1/9/2023	
12418	1/11/2023	Vision Service Plan (IL)
12420		AECOM Technical Services Inc
12421	1/12/2023	Aflac
12422	1/12/2023	Applied Research Association Inc
12423		Arctic Information Technology Inc
12424		LINDSAY A BAYLEY
12425	1/12/2023	CDW Government Inc
12426	1/12/2023	Chicago Office Technology Group
12427		Clarity Partners LLC
12428		Deloitte & Touche LLP
12429		Delta Dental - Risk
12430		KATE EVASIC
12431		GovTempsUSA LLC
12432		Health Care Cost Management Inc
12433		Houseal Lavigne Associates LLC
12434		McHenry County Division of Transportation
12435		Multilingual Connections
12436		Mutual of Omaha
12437		Omegabit LLC
12438		TierPoint LLC
12439		US Bank HSA
12440		Warehouse Direct
12441		West Central Municipal Conference
12442		Will County Governmental League
70080		Ace American Insurance Company
70081		Praxis Group LLC
70082		RA Malatest and Associates
12443		ADP Direct Pay
12444	1/18/2023	•
12445		ADO Professional Solutions Inc
12446		AECOM Technical Services Inc
12447		LAURENT M AHIABLAME
12448		MARY VICTORIA BARRETT
12449		CDW Government Inc
124450		Design Workshop Inc
12450		DuPage Mayors & Managers Conference
12451		Garveys Office Products Inc
12452		Holland and Knight LLP
12455		Inc. Jacobs Engineering Group
12454		Kane County Division of Transportation
12455		The Lakota Group
12450	1/19/2023	-
12701	1, 10/2020	mena

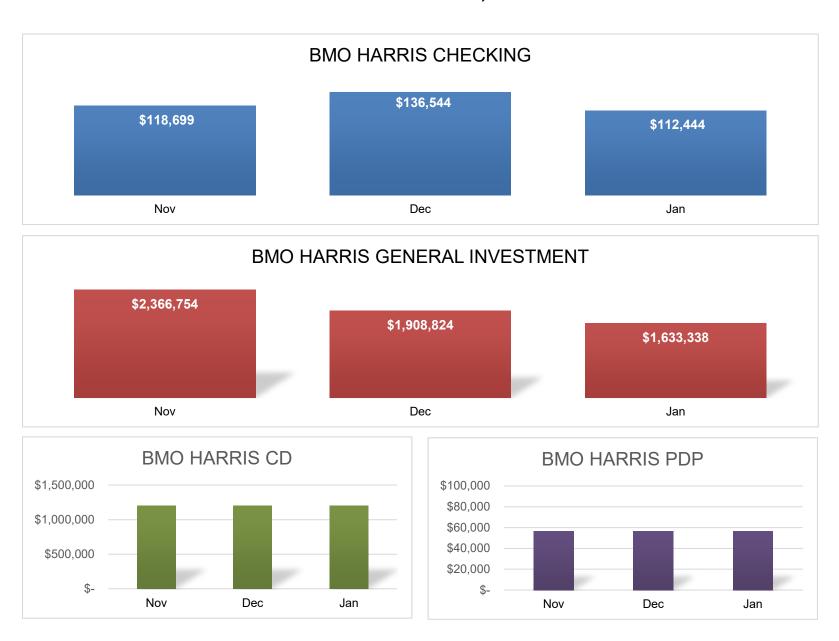
	10-12/22 Mail Equipment Lease	\$1,951.20
	12/11/22-1/10/23 TV Serv Fee	\$78.68
	Various meetings travel exp	\$878.26
	11/22 Website Redesign	\$4,590.00
	Bike&Ped Plan Kick off Travel	\$66.38
	12/7 ERP Assessment project	\$9,997.50
•	1/23 Retirees/COBRA Health	\$124,354.59
	11/14 Gas for rental car	\$51.54
	Laptop - Apple MacBook Pro 16"\$4,973.99"	\$4,973.90
	CTA Bus Priority Net Plan	\$60,376.06
nforonco	12/22 Internet 8/22 DuPage COM	\$1,504.50 \$18,130.02
nference	-	\$18,139.92 \$15,135,00
	Integrated TIP database Year 3 12/31 Legal Services	\$15,125.00 \$2,936.00
	11/1-11/15 F&A interns	\$2,930.00
	12/18 Admin/Reception Temp	\$1,381.95
	12/14/22 APBP Membership Dues	\$1,030.00
	12/22 Life Insurance - EE	\$5,901.46
`	10/22 NW/N Shore COM	\$20,696.94
•	10/29-11/25 ADA Edu and Train	\$20,045.40
	DEI workshop training	\$4,500.00
	Pavement mgmt plan travel	\$172.63
	9/30 DuPage Lake St Overlay	\$250.00
Inc	11/22 PAO D Avondale/Logan	\$8,684.56
ue	9/22 Will County Gov League	\$13,386.23
	12/20/22 UPS Shipping	\$45.62
	1/23 Vision	\$1,436.97
	10-11/22 Mobility Recovery	\$31,405.00
	12/22 Aflac PR WH	\$408.24
C	11/22 TID-CMAP Pilot PMS	\$22,200.00
С	ERP Phase 1 Analysis - FRD	\$199,210.00
	Municipal Engineer Register	\$1,494.27
	Prepaid Apple Care Warranty	\$325.85
q	7/17-12/16 COTG Maintain Agree	\$1,763.26
	11/22 Liferay Web Dev	\$320.00
	8-9/22 CMAP RIA	\$25,406.72
	11/22 Dental PPO COBRA	\$24,690.45
	Smart Growth conf registration	\$72.80
	Interim HR Director	\$26,344.50
nc	01/13/23 Health FSA PR	\$2,816.99
C	Harvey Comp Plan, UWP Planning	\$5,606.00
nsportation	10/22 McHenry COM	\$2,112.01
	Translation Services	\$508.86
	1/23 Life Insurance - EE	\$6,190.08
	12/22 Website hosting	\$2,124.95
	11/22 Colocation services	\$60.79
	01/13/23 HSA Deduction EE	\$2,239.50
	42 Glossy White Plotter Paper"	\$1,296.90
nce	9/22 North Central COM (WCMC)	\$13,845.85
ue	10/22 Will County Gov League	\$12,880.99 \$20,247,00
iny	9/22-9/23 Prepaid Pro risk Ins DEI workshop training	\$29,347.00 \$4,500.00
	11/22 Commercial Serv Vehicle	\$13,937.76
	11/25 ADP Comp Services	\$7,831.56
	11/30/22-1/3/23 Electricty	\$1,434.45
	Andrew Staley Direct Hire Fee	\$17,001.23
	11/12-12/9Project mgmt for PMP	\$12,310.00
	1/8-1/12/23 TRB Conf Travel	\$1,592.79
	1/8-1/11/23 TRB Conf Travel	\$1,142.98
	Warranty Prepaid FY24	\$5,446.11
	11/22 PAO B: Country Club Hill	\$8,298.60
nference	10/22 DuPage COM	\$38,373.56
	General Office Supplies	\$122.87
	12/2/22 Legal Advice	\$118.50
	11/25 Highway-Rail Grade Cross	\$9,314.53
ortation	9/22 Kane-Kendall COM	\$30,653.03
	10/22 Hickory Hill Comp Pln	\$3,690.00
	7-10/22 Metra FY23 Operating	\$238,676.23

12458	1/19/2023 STEPHE	N C OSTRANDER	Heg
12459	1/19/2023 Pace Su	burban Bus Service	10/1
12460	1/19/2023 JULIANA	RESCHKE	1/8-1
12461	1/19/2023 Resource	e Systems Group Inc	11/3
12462	1/19/2023 S2Verify	LLC	12/1
12463	1/19/2023 Teska As	ssociates	11/2
12464	1/19/2023 Toole De	sign Group LLC	7/22
12465	1/19/2023 US Bank	HSA	11/2
70083	1/19/2023 Hertz Co	•	12/5
12467	1/23/2023 CenturyL	ink	12/2
12468	1/23/2023 UPS		1/11
12466	1/24/2023 Comcast		1/23
12469		ompanies Chicago MT LLC	2/23
12470		lly Virchow Krause & Company LLP	12/2
12471		or Neighborhood Technology	10/2
12472	•	Research Public Benefit Corporation	Ann
12473	1/26/2023 Cubic IT		Prep
12474	1/26/2023 EcoInter		Integ
12475	1/26/2023 Egret & (•	11/2
12476	1/26/2023 Genesys	Ū.	12/1
12477	1/26/2023 Geosynte		12/2
12478		are Cost Management Inc	01/2
12479		unty Division of Transportation	10/2
12480	1/26/2023 Lifework		1/23
12481	1/26/2023 THOMAS		Sprii
12482	1/26/2023 JULIANA		UCh
12483	1/26/2023 SLG Inno		12/2
12484	1/26/2023 RYAN TI		1/8-
12485	1/26/2023 TierPoint		2/1-2
12486	1/26/2023 US Bank		01/2
12487		rris Bank Master Card	Ama
12488	1/30/2023 UPS		1/14
WT WT	1/3/2023 Empowe 1/10/2023 ADP	r Financial Group	Defe Taxe
WT	1/10/2023 ADF 1/10/2023 BMO Ha	rrie Bonk	Fee-
WT	1/11/2023 BMO Ha		Fee-
WT		epartment of Employment Security	IDE
WT	1/12/2023 IL Depar		State
WT	1/12/2023 Internal I		Fede
WT	1/12/2023 DHA	Cevende Service	DHA
WT	1/13/2023 IMRF		IMR
WT	1/13/2023 State Dis	spursement Init	Payr
WT	1/13/2023 BMO Ha	•	Payr
WT	1/17/2023 RTA		Tran
WT	1/17/2023 Empowe	r Financial Group	Insu
ŴT	1/19/2023 IFF		Rec
WT	1/19/2023 DOE		DOE
WT	1/20/2023 IMRF		supp
WT	1/23/2023 BMO Ha	rris Bank	Che
WT	1/25/2023 CTA		Vent
WT	1/25/2023 DHA		DHA
ŴT	1/26/2023 IL Depar	tment of Revenue	State
WT	1/26/2023 Internal I		Fede
ŴT	1/27/2023 State Dis		Payr
WT	1/27/2023 BMO Ha	•	Payr
WT	1/30/2023 Empowe		Insu
-		·	

	* (- (- - - - - - - - - -
Hegewisch neighborhood travel	\$151.09
10/16-11/26/22 Pace Operations	\$17,964.09
1/8-1/11/23 TRB Conf Travel	\$1,314.43
11/30 Activity Based Model	\$26,739.49
12/1-12/31/22 background check	\$424.32
11/22 Dupage Lake St Overlay	\$951.25
7/22-10/28/22 IIPD Layout Proj	\$16,684.72
11/22 Statement fee	\$11.00
12/5-12/7/22 D Calliari Rental	\$91.96
12/22 Teleconference	\$26.90
1/11/23 UPS Shipping	\$328.54
1/23 Internet	\$1,000.00
2/23 Rent	\$190,706.64
12/22 Accounting services	\$16,515.00
10/22 Equitable Engagement	\$21,762.00
Annual public opinion survey	\$4,880.00
Prepaid Software Maintenance	\$475.00
Integrated TIP database Year 3	\$15,125.00
11/22 Logan Sq Blue Line Plan	\$7,475.00
12/16-12/31/22 genesys interns	\$3,593.57
12/22PAOB Flood Susceptibility	\$791.75
01/27/2023 Health FSA PR WH	\$2,816.99
10/22 Kane-Kendall COM	\$23,043.13
1/23-3/23 EAP Services	\$601.02
Springfield committee travel	\$1,383.28
UChicago Program Registration	\$1,400.00
12/22 IT consulting	\$60,561.30
1/8-1/12/23 TRB Conf Travel	\$1,631.42
2/1-2/28/23 Colocation service	\$6,447.06
01/27/2023 HSA Deduction EE	\$24,789.50
Amazon Water Filtration Filter	\$6,424.10
1/14/23 UPS Shipping	\$149.67
Deferred Compensation	\$13,238.88
Taxes	(\$2,184.23)
Fee-standby letter of credit	\$4,500.00
Fee-standby letter of credit	(\$4,500.00)
IDES non compliance fee	\$775.00
State Income Taxes	\$18,222.01
Federal Income Taxes	\$99,173.98
DHA Admin credit	(\$589.27)
IMRF payment	\$113,450.97
Payroll Withholding	\$391.76
Payroll	\$260,340.07
Transit Benefit Card Payment	\$386.25
Insurance	\$14,651.98
Rec Refund	(\$556.08)
DOE refund transferred to CIC	\$556.08
supplemental payment	\$824.88
Checking Account Service Fee	\$522.43
Ventra Transit Benefit Card Payment	\$1,956.75
DHA Admin credit	(\$703.87)
State Income Taxes	\$17,804.08
Federal Income Taxes	\$95,015.52
Payroll Withholding	\$391.76
Payroll	\$255,757.26
Insurance	\$14,603.84

Total: \$2,492,100.01

CHICAGO METROPOLITAN AGENCY FOR PLANNING MONTHLY CASH REPORT AS OF JANUARY 31, 2023



MONTHLY CASH OVERVIEW

What caused the change in balance for each of the cash accounts?

BMO Harris Checking Account: Wire transfers of \$2.5 million from the General Investment account funded operating activities for the month of January. Operating activities were comprised of \$909 thousand in personnel related costs, and \$1.6 million in payables.

BMO Harris General Investment Account: Wire transfers of \$2.2 million resulting from monthly revenue activity partially funded \$2.5 million in transfers to the Checking account for the month of January.

BMO Harris CD: No activity has occurred in this account during FY2023.

BMO Harris Peters Fellowship: Monthly interest and a contribution of \$1,050 was the only activity in this account during FY2023.

Are we meeting our Federal reserve commitment of \$5,000,000 as outlined in the agency's 2018 MPO Certification?

The agency's cash balance fluctuates throughout the year since the funding is mainly on a reimbursement basis. Annually, the cash level during June and July is at its lowest point. This is due to the State's and the agency's fiscal year end close. Therefore, 2nd and 3rd quarter cashflow should be in line with this requirement. 1st and 4th quarter cashflow are more impacted by the fiscal year-end close-out process. This reserve commitment includes the \$1.2 million CD the agency holds as a security deposit with the OPO landlord.